

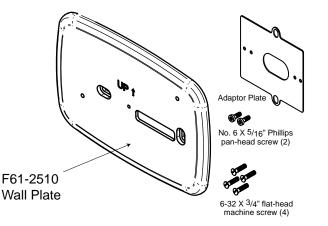
F61 Series Adaptor Plate Assembly INSTALLATION INSTRUCTIONS

Operator: Save these instructions for future use!

FAILURE TO READ AND FOLLOW ALL INSTRUCTIONS CAREFULLY BEFORE INSTALLING OR OPERATING THIS CONTROL COULD CAUSE PERSONAL INJURY AND/OR PROPERTY DAMAGE.

This adaptor plate assembly is designed for mounting a Comfort-Set 70 series thermostat to the wall or to a junction box. The wall cover plate covers the junction box, wall damage, or old thermostat markings. The adaptor plate is designed to allow horizontal thermostat mounting, regardless of junction box orientation.

All kits may not have adaptor plate or all screws shown.



PRECAUTIONS

DESCRIPTION

To prevent electrical shock and/or equipment damage, disconnect electrical power at main fuse or circuit breaker until installation is complete.



This instruction sheet is not intended as a wiring guide. Refer to the thermostat installation instructions to ensure proper wiring.

CONTENTS

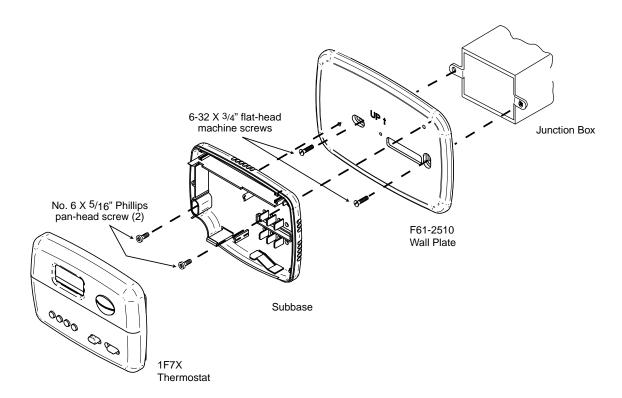
Description	
Precautions	1
Installation	2

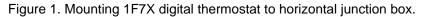


White-Rodgers is a division of Emerson Electric Co. www.white-rodgers.com

PART NO. 37-6408A







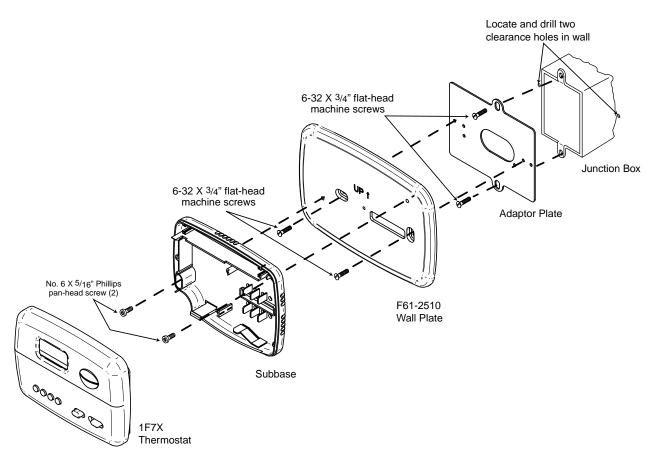


Figure 2. Mounting 1F7X digital thermostat to vertical junction box.



When installing wall cover plate and thermostat directly to wall, use the pointed screws supplied with the thermostat.

Figure 3. Mounting 1F7X digital thermostat to wall.

For additional product information, please visit www.white-rodgers.com



www.white-rodgers.com