

Knowledge to Shape Your Future

"A" Series

Gas Meters

Functionality profile

The Itron "A" Series commercial diaphragm meters comprise a range of positive displacement gas measurement devices with capacities of 400 to1000 ft³ hr. Ideally suited for light and higher capacity commercial metering requirements such as dry cleaners, restaurants, schools, hospitals and hotels. The 400A, 800A, & 1000A meters retrofit to any meter set within its capacity range.

These meters use proven, time-tested diaphragm meter technology in a 3-chamber design to provide accurate measurement across their respective flow ranges. Long-life and low maintenance are assured by the combination of a self-lapping orbital valve, single convolution diaphragms, and lubrication-free bearings. Careful attention to design makes them compact and lightweight for their capacity ratings.

Setting the standard

When you combine all of the "A" Series customerdriven features with our tradition for highly accurate meters and good value, it is easy to see why these outstanding meters should have a place in your measurement operation.

Instrumentation Compatible

The "A" Series meters are designed to be fully compatible with all volume and temperature-integrating instruments available today.

Key features

- > 3-chamber design
- > Wearless orbital valve
- > One piece, seamless, convoluted diaphragm
- > Lubrication-free bearings
- > EZ-VU Adjustment Port
- > Parts commonality
- > Instrumentation compatible
- > Easy Turn (ET) top option for simple installation
- > Lightest 400, 800, & 1000 class meters
- > Retrofits into any 400, 800 & 1000 installation
- > Easy handling
- > Long life
- > AMR/AMI Compatible

Installation

The Easy Turn (ET) design allows 2 to 3 times more wrench swing than the competition - as much as a full 120 degrees for meters mounted directly against a wall - making the Itron 675A, 800A and 1000A 'ET' gas meters the easiest and safest to install in North America.

Meets applicable standards

> ANSI B109.1, ANSI B109.2

Product approvals

- > Industry Canada AG-0298, AG-0385
- > State of New York Department of Public Service 91-G-0507, 96-G-0885

400A



400A shown with 8-1/4" center-to-center hubs

400A Gas Meter

The compact performer for light commercial metering

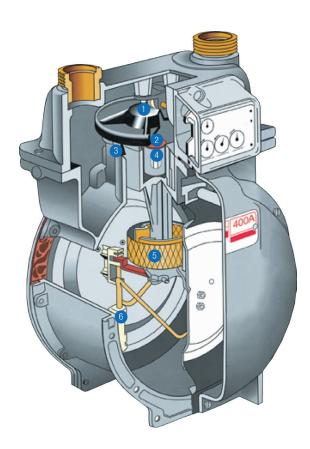
Itron's 400A meter is the most compact and lightweight 400-class meter on the market today. Maintaining the use of a wearless orbital valve, single convolution diaphragms and lubrication free bearings, the 400A delivers maximum initial and sustained accuracy.

Designed to fit

Available with either 6-25/32", 7" or 8-1/4" center-to-center hubs, and with a reduced height of 14.7" the 400A can replace any existing 400-class meter with no need for expensive, time-consuming piping rework.

Ideally suited to light commercial and high-capacity domestic metering requirements, the Itron 400A offers:

- > Lightest, narrowest 400-class meter on the market
- > Fewer moving parts than any other 400-class meter



1 - Hex bushing

In the valve cover to provide self alignment and ensure consistent orbiting of the valve cover

2 - Web free valve seat

Enables mainshaft and tangent crank to be replaced without removing the valve seat

3 - Mainshaft and tangent crank

One-piece construction minimizing assembly variations

4 - Lubrication-Free bearings

Ensure long maintenance free operation

5 - Carrier bracket

Engineered with tongue and groove design allowing for consistent and precise positioning of wires and reducing wire bending adjustment

6 - Temperature compensation (optional)

Located in the main measurement chamber for more prompt response to changes in temperature

675A, 800A, 1000A Gas Meters

Diaphragm accuracy for higher capacity metering applications


Thanks to modern engineering and production techniques, the larger members of the "A" Series combine accuracy and long life in a smaller package. This smaller size adds up to big advantages in easier shipping, handling and installation - at just 18.5" from base to hub, these meters can be applied wherever capacities of 675-1000 ft³/h are needed.

Easier to install, easier to use

These high performance meters offer advantage after installation, too. They all feature a top-mounted index drive for full instrumentation compatibility. In addition, the index can be rotated to 180° for installation where it is more convenient to install the meter backwards.

Itron 675A, 800A and 1000A meters offer these advantages for commercial metering applications:

- > Reduced size and weight compared to the Sprague 675 and 1000 meters
- > Fully compatible with volume and temperatureintegrating instruments



1 - Reversible top-mount index

Ensures easy installation where the meter inlet and outlet need reversing

2 - Self-dressing orbital valve and seat

Contribute to superior valve wear, lending to improved accuracy and repeatability over the life of the meter

3 - "O"-Ring diaphragm seal

Ensures consistent sealing throughout wide environmental temperature variations. Neoprene gasket material makes repairs simple - eliminates the need for costly cork gasket removal

4 - Temperature compensation (optional)

Located in the main measurement chamber for more prompt response to changes in temperature

675A, 800A, 1000A



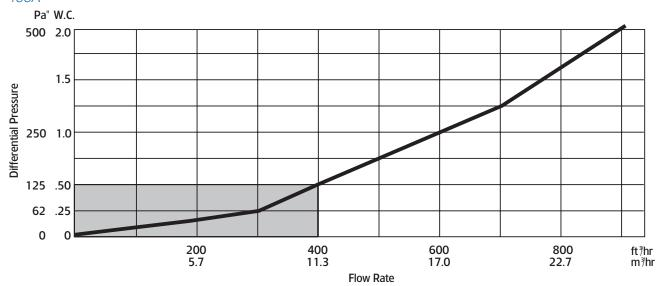
Meter shown with standard top



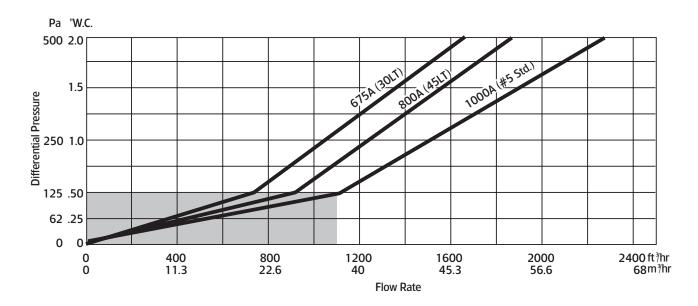
Meter shown with 'ET' top

Capacity & Pressure Loss*



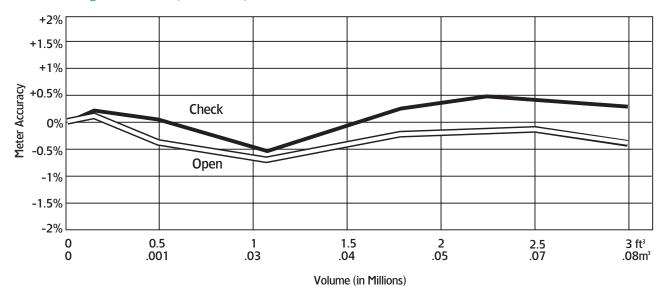


675A, 800A, 1000A

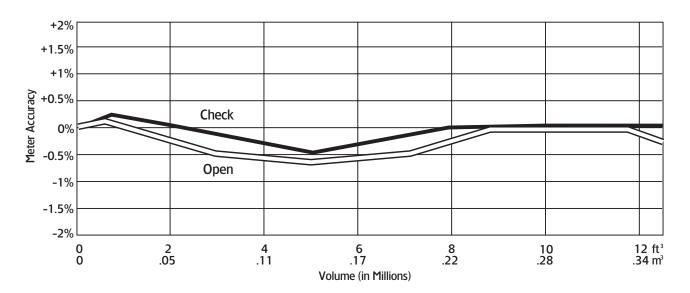


Accelerated Life Test*

400A Running at 800 ft³/hr (22.6 m³/hr)



675A, 800A, 1000A Running at 900 ft³/hr (25.5 m³/hr)



*Individual meter performance may vary

Dimensions

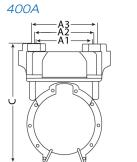
Imperial - Inches

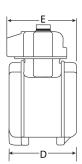
Model A1	A2	А3	B1	B2	C	D	Е	Wt. (lbs)	
400A 6.78	7.0	8.25	9.5	10.9	14.7	8.6	8.8	14.1	
Model	А		В	B*	C	D	Е		Wt. (lbs)
675A	10		23.4	26.1	18.5	15.7	13.	9	41.2
800A	11		23.4	26.1	18.5	15.7	13.	9	41.2
1000A	11		23.4	26.1	18.5	15.7	13.	9	41.2
675A ET	10		25	27.7	18.5	15.7	13.	9	41.5
800A ET	11		25	27.7	18.5	15.7	13.	9	41.5
1000A ET	11		25	27.7	18.5	15.7	13.	9	41.5

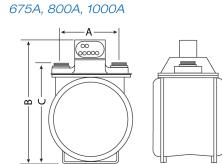
Metric - Millimeters

Model A1	A2	А3	B1	B2	C	D	E	Wt. (kg)	
400A 172	178	210	241	277	373	218	224	6.4	
Model	Α		В	B*	C	D	E	W	t. (kg)
675A	254		594	663	470	399	353		18.7
A008	279		594	663	470	399	353		18.7
1000A	279		594	663	470	399	353		18.7
675A ET	254		635	704	470	399	353		18.8
800A ET	279		635	704	470	399	353		18.8
1000A ET	279		635	704	470	399	353		18.8

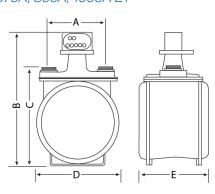
All dimensions and weights provided are approximate











Specifications

	400A	675A	800A	1000A		
Meter Capacity (CFH Natural Gas)	400 @ .5" w.c. Diff.	790 @ .5" w.c. Diff.	890 @ .5" w.c. Diff.	1040 @ .5" w.c. Diff.		
Hub Center-to-Center	6-25/32", 7" or 8-1/4"	10"	11"	11"		
Hub Sizes	20 LT, 30 LT, 45 LT, #4 Sprague	30 LT, 45 LT,	30 LT, 45 LT, 60 LT,	45 LT, 60 LT, 100 LT,		
		#4 Sprague	#5 Sprague, 100 LT	#5 Sprague		
Meter Type	(TC) Temperature Compensate	d or (NTC) Non-Tempera	ture Compensated			
Units	Imperial (Cubic Feet	- ft³) or Metric (Cubic I	Meters - m³)			
Index Drive	2 ft³/revolution	10 ft³/revolution				
	50 cubic decimeters/revolution	.30 cubic meters/revolution				
Proving / Test Dials	ft³ - 1/2' and 2' Proving Dials	ft ³ - 2.5' and 10' Proving Dials				
	m³ - 10 dm³ and 50 dm³ Proving Dials	\mbox{m}^{3} 3 \mbox{m}^{3} and .15 \mbox{m}^{3} Proving Dials				
Tangent Crank	9 revolutions/ft³ or .111 ft³/revolution	1.8 revolutions/ft³ or .8 ft³/revolution				
	3.2 revolutions/dm³ or 2 liters/revolution	5.1 revolutions/dm³ or .196 liters/revolution				
Indexes	4 Circle Dial (ft³) - Standard 7", 14", 2 PSIG, 5 PSIG	5 Circle Dial (ft³) - Standard 7", 14", 2 PSIG, 5 PSIG, 10 PSIG, 15 PSIG, 20 PSIG 5 Digit Direct Read (ft³ - Standard Pressure) 6 Digit Direct Read (m³ - Standard Pressure)				
	4 Digit Direct Read (ft³ - Standard Pressure)					
	5 Digit Direct Read (ft³ or m³ - Standard Pressure)					
		7 Digit Direct Read (m³ - Standard Pressure)				
Meter M.A.O.P.	10 PSIG (25 PSIG Optional)	25 PSIG				
Meter Operating	-30°F to +120°F					
Temperature Range	-34°C to +49°C					
Surface Treatment	ASA 49 Gray Polyester Powder Coat					

	Meters per Layer	Layers per Pallet	Meters per Pallet	Pallet Dimensions	Pallet Weight (lbs)
400A	20	3	60	48" x 46" x 53"	906
400A with AMR/AMI	16	3	48	48" x 46" x 53"	785
675A, 800A and 1000A	9	2	18	48" x 46" x 65"	845
675A, 800A and 1000A with AMR/AMI	9	2	18	48" x 46" x 65"	905

All dimensions and weights provided are approximate

AMR/AMI Compatible

Itron gas meters are compatible with leading AMR/AMI devices.







Additional Information

- > Diaphragm Type Gas Meters Installation Instructions (TDC-0841-001)
- > Diaphragm Meter Product Line (TDC-0858-001)
- > 3-Chamber Meter Adjustment (TDC-0848-001)

About Itron Inc.

Itron Inc. is a leading technology provider to the global energy and water industries. Our company is the world's leading provider of intelligent metering, data collection and utility software solutions, with nearly 8,000 utilities worldwide relying on our technology to optimize the delivery and use of energy and water. Our products include electricity, gas, water and heat meters; data collection and communication systems, including automated meter reading (AMR) and advanced metering infrastructure (AMI); meter data management and related software applications; as well as project management, installation, and consulting services. To know more, start here: www.itron.com.

Itron, Inc. Gas Metering – U.S.

970 Highway 127 North Owenton, Kentucky 40359

USA

Phone: 1.800.490.0657 1.502.484.5747

fax: 1.502.484.6223

Itrón

Corporate Headquarters

2111 North Molter Road Liberty Lake, WA 99019 USA

Phone: 1.800.635.5461 Fax: 1.509.891.3355 www.itron.com