BB2 Series 1/4"-2"

BB2-350 Solder **BB2-100 Threaded**

175 psig WOG CSA (AGA/CGA) & UL Rating (1) (*)

Bronze Butterball® Butterfly Valve

Vacuum to 29" (Except 1/4" & 3/8" Threaded End)

Specification: WW-V-1967



MATERIALS LIST

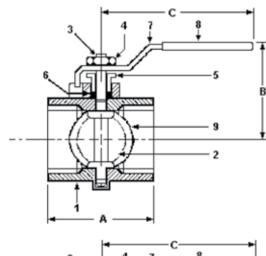
,									
ITEM	PART	MATERIALS	ASTM SPEC.						
1	BODY	BRONZE	ASTM B584						
2	DISC	STAINLESS STEEL	TYPE 304						
3	STEM	STAINLESS STEEL	TYPE 303						
4	HEX NUT	STAINLESS STEEL	TYPE 302						
5	GLAND	ROD BRONZE	CA-360						
6	PACKING	NYLON							
7	HANDLE	STEEL W/ZINC PLATING							
8	FLAT GRIP	VINYL							
9	DISC SEAT	VITON							
10	TAILPIECE	3/8" - 3/4" BRASS ROD	ASTM B16						
	I MILPIECE	1" - 2" BRONZE	ASTM B584						

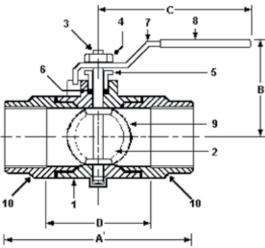
FEATURES

- Full Port Design
- Full Flow, High Cv
- One Piece Bronze Body*
- · Stainless Steel Stem and Disc
- Viton Seal
- Excellent throttling characteristics(3)
- Requires no system pressure to seal
 30°F to 275°F Temperature Range

<u>APPLICATIONS</u>

- Natural Gas Shut-off* (1/2" psi and 5 psi)
- LP Gas Shut-off*
 Gas and Air Systems
 Fuel Oil (Types 1-6)*
- Oil Systems*
- Liquid Service including water⁽²⁾
- Throttling, Balancing & Shut-off⁽³⁾
- Vacuum Service
- * Applies to BB2-100 Series Threaded End only
- (2) Do not use on hot water over 120° F
- (3) Do not throttle or leave in the near closed position as seal damage may result.



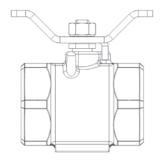


DIMENSIONS

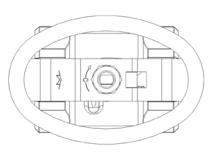
	VALVE SIZE									
	INCHES	1/4"	3/8"	1/2"	3/4"	1"	1-1/4"	1-1/2"	2"	
	DN	6	10	15	20	25	32	40	50	
A (Body)	INCHES	2.25	2.34	1.88	2.00	2.13	2.63	2.88	3.25	
	mm	57	60	47	50	54	66	73	62	
A ¹	INCHES	N/A	2.38	2.50	3.13	3.63	4.38	4.88	5.63	
	mm		60	63	79	92	111	123	142	
В	INCHES	1.50	1.50	1.50	1.56	1.75	2.19	2.31	3.63	
	mm	38	38	38	39	44	55	58	92	
С	INCHES	3.50	3.50	3.50	3.50	3.50	5.00	5.00	5.00	
	mm	89	89	89	89	89	127	127	127	
D	INCHES	N/A	1.63	1.50	1.63	1.81	2.44	2.69	2.94	
	mm		41	38	41	46	62	68	74	
Cv			10	13	25	43	85	112	180	
Tourque	in/lb	18	18	18	22	35	50	70	120	
Weight (lbs)	BB2-100	0.60	0.60	0.50	0.70	0.80	1.00	1.50	3.00	
	BB2-350	N/A	0.50	0.50	0.60	1.00	1.60	2.00	3.70	

The information presented on this sheet is correct at time of publication. Milwaukee Valve reserves the right to change design and/or materials without notice. For our Installation, Operation and Maintenance Manual and the most current product information go to www.milwaukeevalve.com. A State of California Prop 65 WARNING: Cancer and Reproductive Harm. For more information visit www.p65warnings.ca.gov.

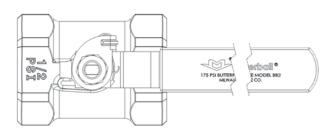
Options & Accessories



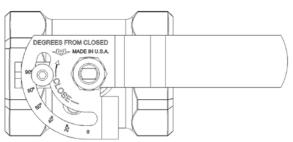
Tee Handle Option
To Order Tee Handle,
Add suffix "T" to Number.
(E.g. BB2-100T)



Oval Handle Option
To Order Oval Handle,
Add suffix "R" to Number.
(E.g. BB2-100R)



Memory Stop Option
To Order Memory Stop Option,
Use this Model Number, BB2-102

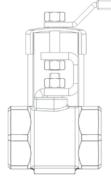


Calibrated Memory Stop Handle Option

This Flow Set Handle Provides a a visual 90 X Scale to Position the Memory Stop.

Order using Model Number BB2FS100.

NOTE: Some Accessories Can be Combined for Added Versatility. Consult Factory.



Extension Stem Options

Stem extensions are available in 1-1/4" & 2-1/4" lengths. The design permits valve installation behind panels or inside equipment enclosures.

1-1/4" Extension, Order BB2-103 2-1/4" Extension, Order BB2-104

The information presented on this sheet is correct at time of publication. Milwaukee Valve reserves the right to change design and/or materials without notice. For our Installation, Operation and Maintenance Manual and the most current product information go to www.milwaukeevalve.com. State of California Prop 65 **WARNING:** Cancer and Reproductive Harm. For more information visit www.p65warnings.ca.gov.