

Submittal RA2000 for 2-Pipe Valve Assembly

Job Name	Job Location	
Engineer	Approval	
Contractor	Approval	
Representative	Contractor P.O. No.	

Application

RA 2000 Thermostatic Radiator Valves regulate the flow of hot water or low pressure steam through free-standing radiators, baseboards, or convectors in hot water and two-pipe steam systems. Operators and valves are packaged separately to allow an installer an ability to select a suitable combination for each application.

Features

- Replaceable packing assembly while system is in operation
- Non-electric thermostatic radiator valve conforms to ASHREA/ANSI standard 102-1983
- Same valve body can be used for both hot water or low pressure steam applications
- Patented vapor charged bellows for guick response from valve mounted operators
- "Snap-action" mechanism for standard valve mounted operators for ease of installation and removal without the use of tools
- Available version of tamper resistant operators

Operational Capabilities

Adjustable Temp. Range	45-86°F (7-30°C)
Max. Sensor Temperature	140°F (°60C)
Hot Water Systems	

Max. Temperature	250°F (°121C)
Max. Static Pressure	145 psi
Max. Test Pressure	232 psi
Max. Diff. Pressure (water)	15 psi

Two Pipe Low Pressure Steam Systems

Max. Temperature	250°F (°121C)
Max. Test Pressure	232 psig
Max. Steam Pressure	15 psig



RA2000 Valve Bodies

NAZOOO VAIVE BOAIES						
	Code No.	Valve Type	Connection	Cv◊	Qnty	
	013G8015		1/2" NPT	1.6		
10001	013G8020	Straight	34" NPT	2.7		
	013G8025	Straight	1" NPT	2.8		
	013G8032		1-1/4" NPT	2.8		
	013G8014		1/2" NPT	1.6		
	013G8019	Angle	34" NPT	2.7		
S BUT C	013G8024	Aligie	1" NPT	2.8		
	013G8031		1-1/4" NPT	2.8		
	013G8013	Side	1/2" NPT	1.6		
	013G8018	Mount	34" NPT	2.7		
	013G8023	Angle	1" NPT	2.8		
	013G8030	Aligie	1-1/4" NPT	2.8		
	013G8042	Straight	½" solder	1.6		
	013G8044	Straight	¾" solder	2.7		

 $[\]Diamond$ Cv value in GPM at pressure drop of 1 psi

RA2000 Operators

Code No.	Sensor	Capillary	Qnty
013G8250	Built-in	-	
013G8252	Remote	6′	
013G8240	Tamper resistant, built-in	-	
013G2922	Tamper resistant, Remote	6′	
013G8562		6′	
013G8565	Wall mount remote	16′	
013G8568		26′	
013G8564	Wall mount remote	6' + 6'	
013G5002	Manual handle	-	



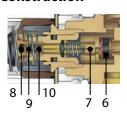
Specification

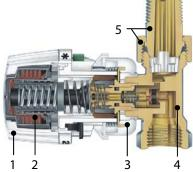
The thermostatic radiator valve assembly shall be selected to maintain room temperature within $\pm 1^{\circ}$ F. The operator shall be of a bellows design with a vapor or liquid charge and shall be connected to the valve via a snap-on fast mounting system or secured by an Allen screw. The thermostatic operator shall be capable of temperature adjustment between 45° and 86°F (7 and 30°C) and be locked and limited by the use of limiting pins or internal mechanism.

The valve shall be of nickel plated brass construction with a fully replaceable packing gland capable of replacement while the system is in operation. The valve disc shall be constructed of EPDM, capable of withstanding 250°F (121°C).

The thermostatic radiator valve shall be Danfoss or an approved equal.

Construction





1.	Operator	ABS plastic		
2.	Bellows	Vapor charged		
3.	Mounting base	Plastic		
4.	Valve body	Nickel plated brass		
5.	Union nut/Tail piece	Nickel plated brass		
6.	Valve disc	EPDM		
7.	Valve spindle	Brass		
8.	Pressure pin	Stainless Steel		
9.	Packing O-ring	EPDM		
10.	Packing gland	DRZ brass		

Temperature settings



The numbers reflected on the dial (1-5) correlate to available temperature positions. The lowest setting (*) provides frost protection and maintains the room temperature at approximately 45°F.

Mounting of Operator

013G8250 & 013G8252
Snap on attachment
Rotation of the base
retracts teeth allowing the
operator to be pushed and
mounted onto the valve



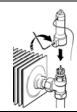
013G8240 & 013G2922

Allen key requirement

Firmly seat the operator to the valve then tighten operator with an Allen key

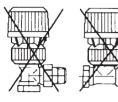


Wall mounted versions
Allen key requirement
Firmly seat the remote
operator to the valve then
tighten remote operator
with an Allen key



Operator Orientation

The valve mounted built-in thermostatic operator (013G8250) should not be installed in a vertical orientation. The result will cause the operator to close



prematurely. The operator should be installed in a horizontal position allowing proper air flow across the sensing element. If the operator is unable to be reoriented, a different thermostatic operator should be selected with a remote sensor.

Limiting and Locking Operator Setting

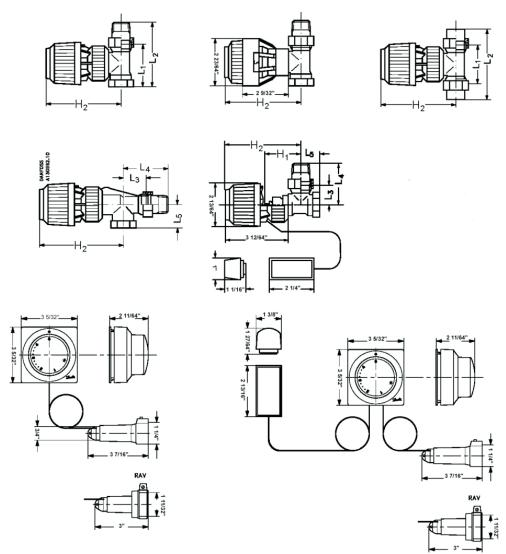
All RA2000 operators have the ability to limit or lock the temperature range or setting. For built-in style operators pins are inserted on the back of the operator, while wall mounted versions require the face plate to be removed and tabs located on the dial to be set.

Theft protection

To prevent the removal of standard built-in operators (013G8250 and 013G8252) from the valve an optional anti-theft protection clip is inserted at the base of the operator.



Dimensions



Valve Type	Connection Type	L1	L2	L3	L4	L5	H1	H2
	1/2" NPT	25/8"	3¾"				157/64"	3¾"
Straight	3/4" NPT	229/32"	43/16"				21/16"	315/16"
Straight	1" NPT	317/32"	431/32"				21/16"	315/16"
	1-1/4" NPT	41/4"	529/32"				29/64"	41/64"
	1/2" NPT			13/16"	29/32"	11/64"	157/64"	3¾"
Anala	34" NPT			111/32"	25/8"	19/64"	21/16"	315/16"
Angle	1" NPT			19/16"	3″	111/32"	21/16"	315/16"
	1-1/4" NPT			1¾″	33/8"	19/16"	21/16"	315/16"
	1/2" NPT			11/8"	21/4"	11/64"	23/8"	41⁄4″
Side Mount	34" NPT			111/32"	25/8"	19/64"	27/16"	45/16"
Angle	1" NPT			19/16"	3″	111/32"	23/8"	41/4"
	1-1/4" NPT			1¾″	33/8"	19/16"	23/8"	41/4"
Double	1/2"	25/8"	315/16"				157/64"	3¾"
Solder Union	3/4"	215/16"	45/8"				21/16"	315/16"

Danfoss can accept no responsibility for possible errors in printed materials and reserves the right to alter its products without notice.

All trademarks in this material are property of the respective companies. Danfoss and Danfoss logotype are trademarks of Danfoss A/S. All rights reserved.



Danfoss Inc. Mississauga, ON, L5N 2W3 Tel: 866-375-4822 Fax: 905-285-2055 www.danfossheating.com Danfoss Inc.
Baltimore, MD 21236 USA
Tel: 866-375-4822 Fax: 443-512-0270
www.danfossheating.com